

Medis Suite XA

All-in-one solution for anatomical & functional cardiovascular X-ray quantitative analyses

Medis Suite XA is a cardiovascular post-processing X-ray imaging software that offers 2D and 3D analysis of the coronary arteries, peripheral arteries and of the ventricles. 7 modules are available in Medis Suite XA, different module combinations can be selected based on your clinical needs.

FOR QUANTIFIED CLINICAL DECISIONS

- Quantifies lesion anatomy for coronary and peripheral arteries
- · Offers measurement of heart function

WORKFLOW EFFICIENCY

One simple workflow for all applications, easy acquisition and analysis

ROBUST PLATFORM

 Robust Medis Suite platform, which integrates browsing, analysing and reporting

WHICH MODULES ARE PRESENT IN MEDIS SUITE XA?

- ANATOMY
 - 3D QCA Single Vessel
 - 3D QCA Bifurcation
 - 2D QCA Single Vessel
 - · 2D QVA Single Vessel

HEART FUNCTION


- · LV Monoplane
- LV Biplane
- RV Biplane

WHAT IS NEW IN MEDIS SUITE XA?

QCA

- Fast and auto selection of best ED frame based on Al
- Reference diameter now available in the Lesion tables
- Al based automatic matching on two views
- Additional stent results in 2D QCA





FOR QUANTIFIED CLINICAL DECISIONS

- Validated results
- Applicable for coronary bifurcation and peripheral vessels
- For analysis of heart function

WORKFLOW EFFICIENCY

- One streamlined workflow for all modules
- Only standard angiograms needed
- Independent of X-ray Vendor


ROBUST PLATFORM

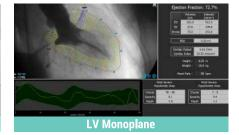
- Medis Suite platform offers role-based access control
- Integrated viewing, analyzing and reporting
- Offers repository management and data handling

MEDIS SUITE XA OFFERS



3D QCA Bifurcation







LV/RV Biplan

Legal Statements

Medis Suite and QAngio XA have market clearance for USA, Canada, EU, Australia, Japan and South Korea. QAngio XA 3D (incl. QFR) has market clearance for the USA, Canada, EU, Australia, Brazil, Malaysia, Singapore, Indonesia and South Korea. Market clearance in Japan is pending.

Medis Medical Imaging Systems BV

Schuttersveld 9, 2316 XG Leiden P.O. Box 384, 2300 AJ Leiden, The Netherlands **P** +31 71 522 32 44 **F** +31 71 521 56 17 **E** sales@medisimaging.com

Medis Medical Imaging Systems Inc.

9360 Falls of Neuse Road, Suite 103 Raleigh, NC 27615-2484, USA **P** +01 (919) 278 7888 **F** +01 (919) 847 8817 **E** us-sales@medisimaging.com © 2023, Medis Medical Imaging Systems BV 8.22.200.40.6







